

#### A. V. Education Society's DEGLOOR COLLEGE, DEGLOOR

Udgir Road, Degloor Tq. Degloor Dist. Nanded - 431717 Sr. College: UG, PG & Ph.D., Junior, MCVC & HSC Vocational Streams: Arts, Commerce, Science (Affiliated to S. R. T. M. University, Nanded) NAAC Reaccredited 3rd Cycle (B++)

Email ID: principaldcd@rediffmail.com Website: www.degloorcollege.in

Office Superintendent: Mob. No. -9421971903 Principal – Mob. No. -9423429463

Ref. No.: DCD/2023-24

Date:

Action Taken Report on Feedback for Syllabus and Its Transaction

1.4.1 - Institution obtains feedback on the syllabus and its transaction at the institution following stakeholders.

HEI has developed the mechanism regarding the feedback received from various stakeholders such as a. Students b. Teachers c. Employers d. Alumni. The Principal has constituted a committee to deal with the feedback received from above stakeholders. The Principal takes an appropriate action on the feedback received. As a result of this process, there are positive outcomes attained and the overall development of the institution is possible.

Academic Year: 2023-2024

Action Taken Report on Feedback for Syllabus and Its Transaction

0: 1.1.11	Feedback received	Action Taken	Outcome
Stakeholder  Students	Teacher's guidance after class hours to attain success in life.	The college has decided to implement the mentor and mentee scheme more effectively	It resulted into the establishment of bond between teacher and student. The scheme helped to elevate the academic graph and interest of the learners.
	Syllabus updated and Some subjects have outdated content.	Updated the syllabus in consultation with industry experts to include recent developments and trends.	Higher student satisfaction with updated course content.
	ICT, Digital Classrooms and Wi-fi facilities	Equipped more classrooms with smart boards, projectors, and interactive learning tools.	Digital classrooms are now more widely available, improving the overall learning experience.
	Need for more training on new teaching tools	Organized faculty development programs	Teachers felt more confident using new
Teachers	and technology.	focusing on digital tools	technology and tools.

ß			
		and new teaching methods.	
	Content in some courses overlaps with others.	Removed redundant content and streamlined courses to avoid overlap.	Reduced redundancy, improving course efficiency.
Employers/ Institution	More focus on internships and practical training is needed.	Strengthened the internship program by collaborating with more industries.	Increased number of students securing internships and job placements.
Alumni	Syllabus should include more entrepreneurship-related topics.	Incorporated Placement cell and signed MoU's with various corporate bodies and incorporated entrepreneurship modules and invited guest lecturers from startup ecosystems.	Increased interest among students in entrepreneurship and startups.
	Alumni requested more interaction with current students to guide them.	Organized alumnistudent interaction programmes, mentorship initiatives, and career guidance sessions.	Stronger alumni network contributing to student growth and professional guidance.

Conclusion: This Action Taken Report highlights the institution's commitment to improving its digital infrastructure, responding to stakeholder feedback, and continuously enhancing the quality of education and learning facilities.

Yours Faithfully

Head of HEI Principal **Degloor College Degloor Principal** A.V.E. Society's Degloor College Degloor

# A.V. Education society's Degloor College Degloor Feedback Form for Institution. Cour

Student Feedback Form for Institution, Course and Teacher's Evaluation 2023-24

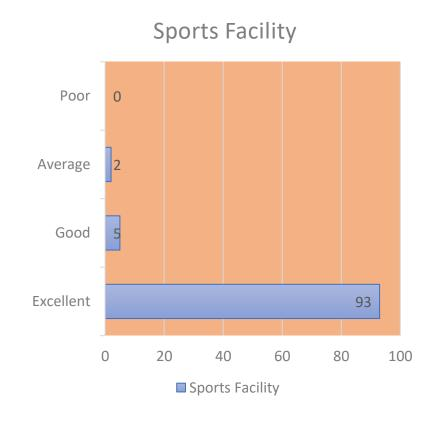
#### Q.1 Class room.

Class room	Respondents
Excellent	90
Good	08
Average	02
Poor	00
Total	100



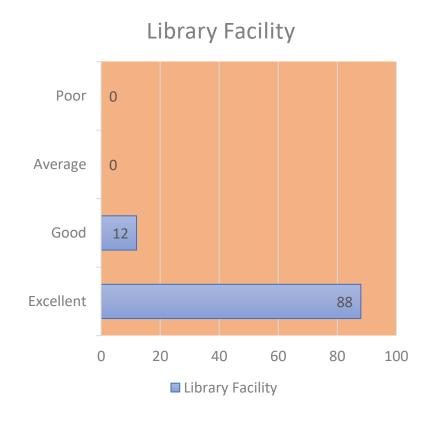
### Q.2 Sport Facility

Sport Facility	Respondents
Excellent	93
Good	05
Average	02
Poor	00
Total	100



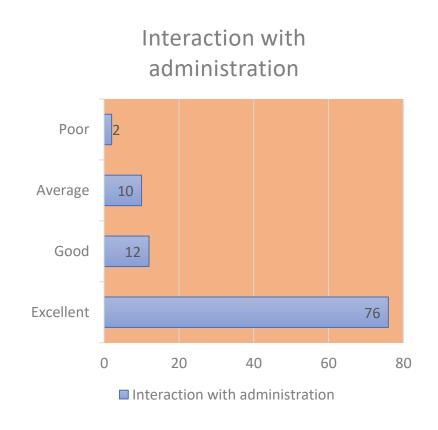
#### Q.3 Library Facility

Library Facility	Respondents
Excellent	88
Good	12
Average	00
Poor	00
Total	100



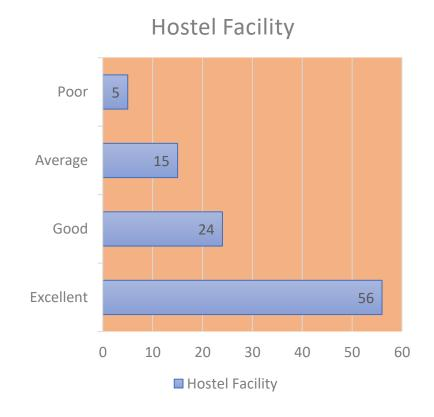
#### Q.4 Interaction with administration

Interaction with administration	Respondents
Excellent	76
Good	12
Average	10
Poor	02
Total	100



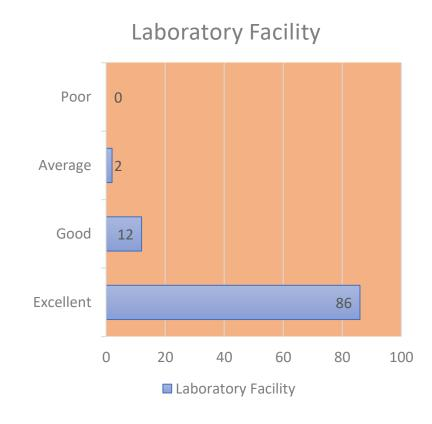
#### Q.5 Hostel Facility

Hostel Facility	Respondents
Excellent	56
Good	24
Average	15
Poor	05
Total	100



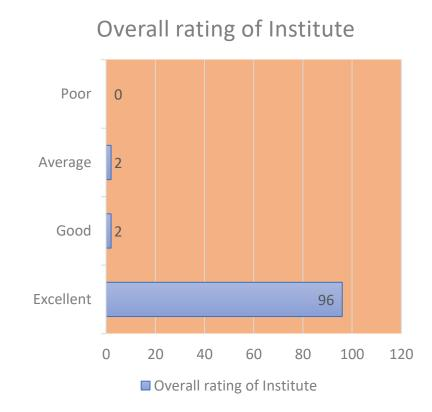
### Q.6 Laboratory Facility

Laboratory Facility	Respondents
Excellent	86
Good	12
Average	02
Poor	00
Total	100



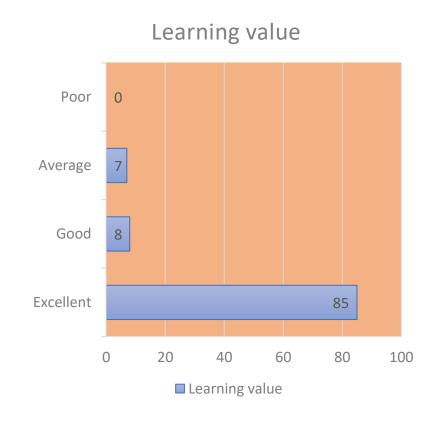
#### Q.7 Overall rating of Institute

Overall rating of Institute	Respondents
Excellent	96
Good	02
Average	02
Poor	00
Total	100



#### Q.8 Learning value

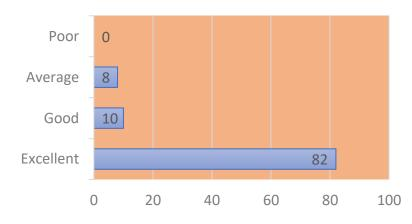
Learning value	Respondents
Excellent	85
Good	08
Average	07
Poor	00
Total	100



## Q.9 Clarity and relevance of textual reading material & social relevance and skill development

Clarity and relevance of textual reading material & social relevance and skill development	Respondents
Excellent	82
Good	10
Average	08
Poor	00
Total	100

Clarity and relevance of textual reading material & social relevance and skill development



■ Clarity and relevance of textual reading material & social relevance and skill development

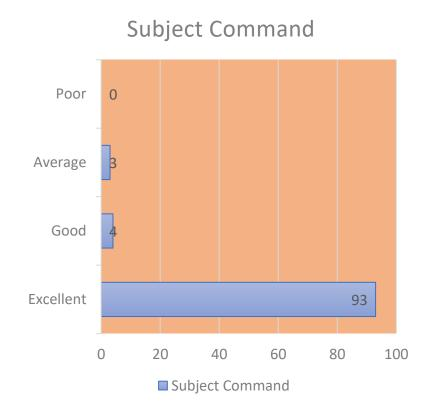
#### Q.10 Time Management

Time Management	Respondents
Excellent	88
Good	07
Average	02
Poor	03
Total	100



#### Q.11 Subject Command

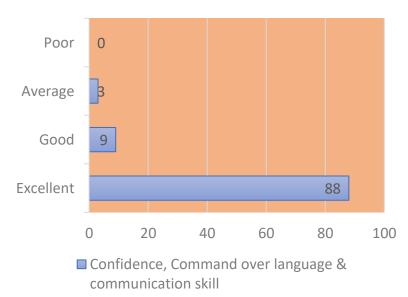
Subject Command	Respondents
Excellent	93
Good	04
Average	03
Poor	00
Total	100



## Q.12 Confidence, Command over language & communication skill

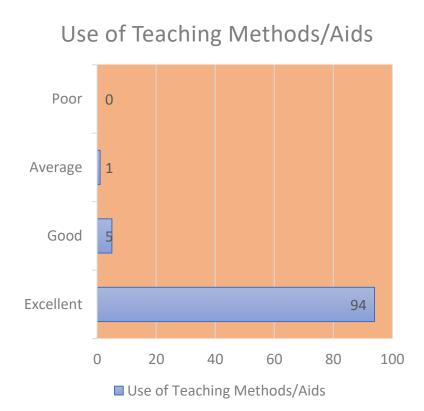
Confidence, Command over language & communication skill	Respondents
Excellent	88
Good	09
Average	03
Poor	00
Total	100





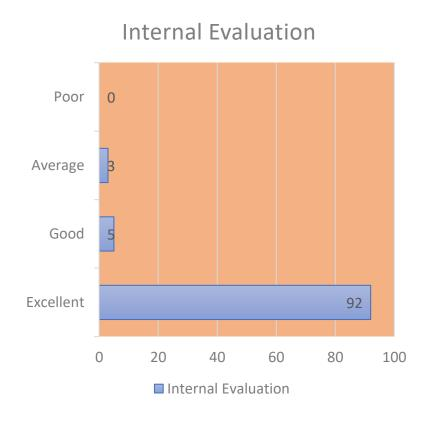
#### Q.13 Use of Teaching Methods/Aids

Use of Teaching Methods/Aids	Respondents
Excellent	94
Good	05
Average	01
Poor	00
Total	100



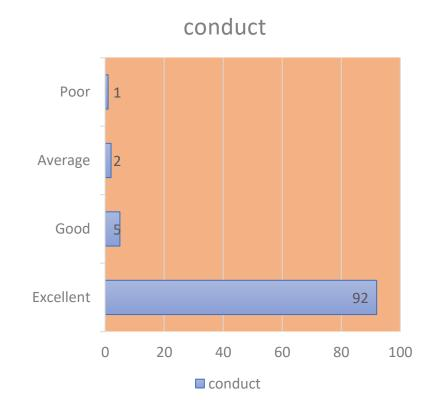
#### Q.14 Internal Evaluation

Internal Evaluation	Respondents
Excellent	92
Good	05
Average	03
Poor	00
Total	100



#### Q.15 Conduct

Conduct	Respondents
Excellent	92
Good	05
Average	02
Poor	01
Total	100



Thank You.....

# A.V. Education society's Degloor College Degloor Feedback Form for Institution. Cour

Student Feedback Form for Institution, Course and Teacher's Evaluation 2023-24

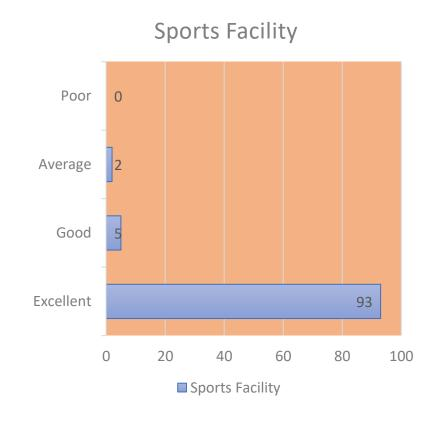
#### Q.1 Class room.

Class room	Respondents
Excellent	90
Good	08
Average	02
Poor	00
Total	100




### Q.2 Sport Facility

Sport Facility	Respondents
Excellent	93
Good	05
Average	02
Poor	00
Total	100




#### Q.3 Library Facility

Library Facility	Respondents
Excellent	88
Good	12
Average	00
Poor	00
Total	100



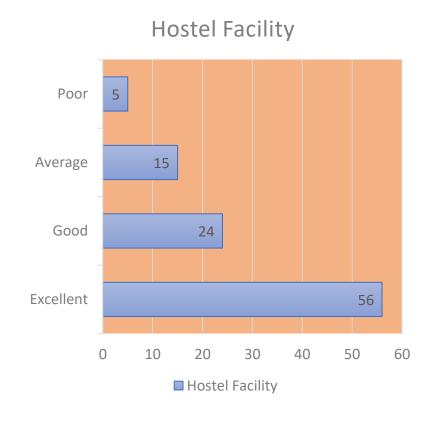
#### Q.4 Interaction with administration

Interaction with administration	Respondents
Excellent	76
Good	12
Average	10
Poor	02
Total	100




#### Q.5 Hostel Facility

Hostel Facility	Respondents
Excellent	56
Good	24
Average	15
Poor	05
Total	100




### Q.6 Laboratory Facility

Laboratory Facility	Respondents
Excellent	86
Good	12
Average	02
Poor	00
Total	100




#### Q.7 Overall rating of Institute

Overall rating of Institute	Respondents
Excellent	96
Good	02
Average	02
Poor	00
Total	100



#### Q.8 Learning value


Learning value	Respondents
Excellent	85
Good	08
Average	07
Poor	00
Total	100



## Q.9 Clarity and relevance of textual reading material & social relevance and skill development

Clarity and relevance of textual reading material & social relevance and skill development	Respondents
Excellent	82
Good	10
Average	08
Poor	00
Total	100

Clarity and relevance of textual reading material & social relevance and skill development



■ Clarity and relevance of textual reading material & social relevance and skill development


#### Q.10 Time Management

Time Management	Respondents
Excellent	88
Good	07
Average	02
Poor	03
Total	100



#### Q.11 Subject Command


Subject Command	Respondents
Excellent	93
Good	04
Average	03
Poor	00
Total	100



## Q.12 Confidence, Command over language & communication skill


Confidence, Command over language & communication skill	Respondents
Excellent	88
Good	09
Average	03
Poor	00
Total	100






#### Q.13 Use of Teaching Methods/Aids

Use of Teaching Methods/Aids	Respondents
Excellent	94
Good	05
Average	01
Poor	00
Total	100




#### Q.14 Internal Evaluation

Internal Evaluation	Respondents
Excellent	92
Good	05
Average	03
Poor	00
Total	100



#### Q.15 Conduct

Conduct	Respondents
Excellent	92
Good	05
Average	02
Poor	01
Total	100



Thank You.....